meir.

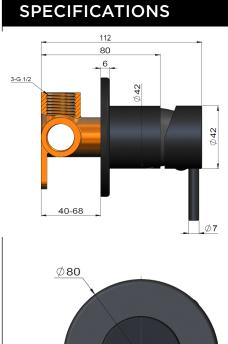


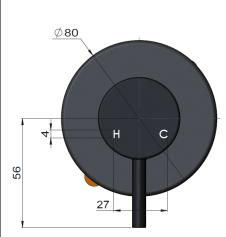
FEATURES

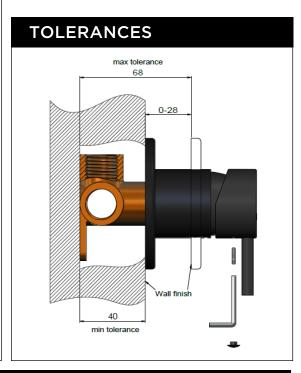
- Refer to the Meir website for warranty terms & conditions, and available finishes
- Flow rate 18L p/m
- European components and cartridge
- · Reinforced rubber seal and lining
- Solid brass construction
- Box Weight 0.9 Kg

CARE

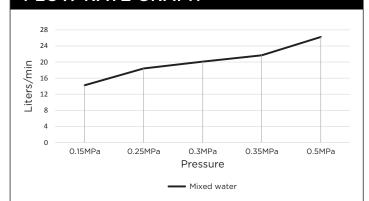
- Do not install tapware using any form of acetone silicones.
- Do not apply physical items (such as tools)directlytoproduct.
- Never use house-hold or commercial detergents, citrus based cleaners, or abrasive cleaners.
- Clean using a mild washing soap solution rinsed, and dry with a soft cloth.
- Check for any product defects before installation.
- Refer to the installation manual for correct installation.







FLOW RATE GRAPH



CREDENTIALS

Watermark AS/NZS 3718WMKA25013

EXPLODED VIEW

| NO. | PART NUMBER | QTY. |
|-----|------------------|------|
| 1 | Body | 1 |
| 2 | O-ring | 1 |
| 3 | Back Plate | 1 |
| 4 | Cartridge Sleeve | 1 |
| 5 | D35 Cartridge | 1 |
| 6 | Nut | 1 |
| 7 | Decor Cover | 1 |
| 8 | Screw | 1 |
| 9 | Decor Knob | 1 |
| 10 | Handle | 1 |
| | | |

